


Aligning Resources to Meet Needs

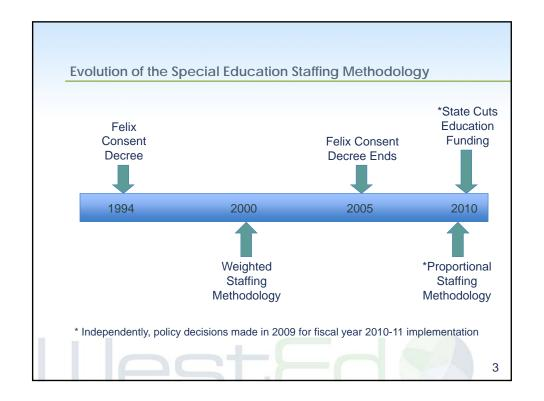


The Hawaii
Department of
Education engaged
WestEd to help it
identify how to align
it's system of support,
including staffing, to
meet the need of
Hawaii's students with
disabilities

1



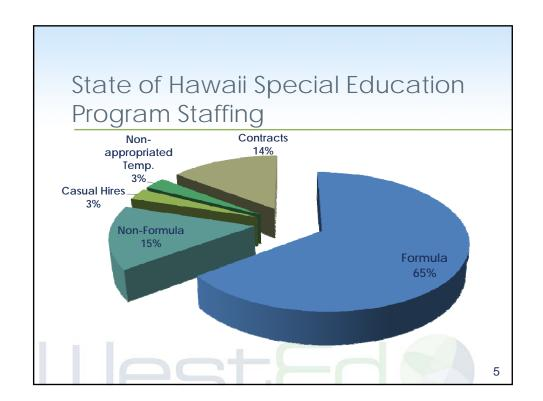




Characteristics of Effective Resource Models for Special Education

- Understandable
- Equitable
- Adequate
- Identification Neutral
- Placement Neutral
- Fiscal Accountability
- Cost Control
- Outcome Accountability
- Connection to General Education

4



Positions by Funding Source State-wide

TYPE OF POSITION	STATE	%	FEDERAL	%
Formula	5,154	63%	-	-
Non-Formula	1,196	15%	-	-
Non- Appropriated Temp	-	-	228	3%
Casual Hire	220	3%	236	3%
Contracts	967	12%	184	2%
Total	7,537	92%	648	8%

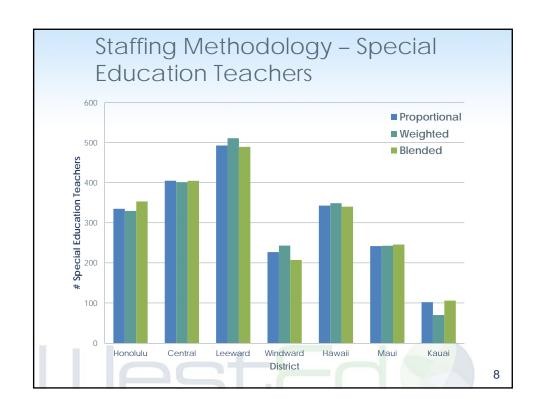
6

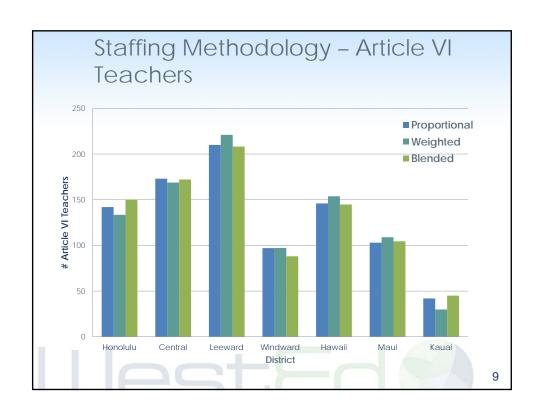
Staffing Methodology Options

- Weighted
- Proportional
- Blended
 - Student with disabilities and overall student counts

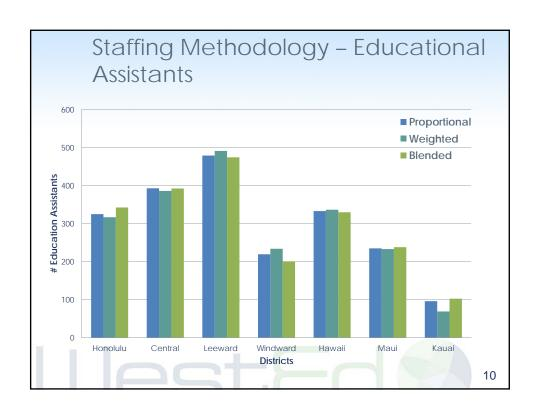
7











Staffing Methodology Comparison					
Characteristic	Weighted	Proportional	Blended		
Understandable	Difficult	Easier	Moderately difficult		
Equitable	Depends	Yes	Yes		
Adequate	State appropriation process determines level of funding				
Identification Neutral	No	No	Yes		
Placement Neutral	No	Yes	Yes		
Fiscal Accountability, Cost Control, and Outcome Accountability	Depends on policies and processes in place to support and enforce such characteristics				
Connection to General Education	Moderate	Moderate	Moderate		

Building an Aligned System

Resources, including staffing, support objectives and goals for students



Conclusions

- Current proportional methodology has strengths
 - Equitable
 - Placement neutral
 - Understandable
 - Supporting policies and procedures support accountability for funding and outcomes
 - Focus all efforts, including resources, on goals for students

